Trends & Super Cycles in Energy & LME Metals Prices

John T. Cuddington,* Daniel Jerrett,** & Abdel Zellou***

April 18, 2015

Research Professor, Colorado School of Mines ** Denver Regional Council of Governments *** TD Williamson, Inc.



Industry-University Collaboration

- In CSM's Division of Economics and Business, we welcome opportunities to engage Mineral and Energy Economics faculty members and graduate students in industry-funded research projects.
- This is a great way to help graduate students studying economics, finance, and operations research with applications in the mining, minerals and energy sectors.
- Contact John Cuddington, jcudding@mines.edu



Abstract

- This paper extends evidence of super cycles in energy & metal prices thru 2014 using the asymmetric Christiano-Fitzgerald band-pass filter to extract particular cyclical components.
- "The study of super cycles necessarily begins with the measurement of super cycles" (Baxter-King 1999)
- Our earlier papers on this topic are Cuddington-Jerrett (2008), Jerrett-Cuddington (2008) & Zellou-Cuddington (2012). Cuddington-Zellou (2012) provides a conceptual model that can generate super cycles in metal prices.



Abstract (cont.)

- What phase of the super cycle are we currently in?
- Crude oil price super cycle trough in 1996, peak in 2010
- Natural gas price Super cycle trough in 1994; peak in 2006, heading to trough (in 2017, perhaps)
- Coal price Super cycle expansion began in 1999, still moving upward toward peak



Abstract (cont.)

- Copper SC trough in 1998; peak in 2015 (perhaps)
- Aluminum SC trough in 1995; peak in 2011
- Lead SC trough in 1992; peak in 2015 (perhaps)
- Nickel SC trough in 1995; peak in 2012
- Tin SC trough in 1998; still heading towards peak as of 2014
- Zinc SC trough in 1999, still heading toward peak as of 2014



Motivation/Background

- Skepticism about long cycles:
 - Academic economists have expressed skepticism about the existence of long cycles
 - Inappropriate de-trending techniques can produce cycles that are statistical artifacts (aka 'spurious periodicity')
- Ongoing interest in trends and cycles in the prices for nonrenewable resources
- Comin & Gertler (2006) have found longer cycles in US macro series.



Super Cycles

- Alan Heap (Citigroup) argued in March 2005 that "a super cycle is underway, driven by material intensive economic growth in China" (Heap 2005 on p.1)
- "A super cycle is a prolonged (decades) long trend rise in real commodity prices, driven by urbanization and industrialization of a major economy" (Heap 2005 on p.1)
- "Super cycles are demand driven" (Heap 2005 on p.2)
- "There have been two super cycles in the past 150 years: late 1800s early 1900s, [driven by] economic growth in the USA; and from 1945 to 1975 as a result of post-war reconstruction in Europe, and subsequently by the Japanese economics renaissance" (Heap 2005 on pp. 1 2)



Methods for Studying Trends and Cycles

- Informal inspection of the data combined with a good knowledge of economic history and particular markets being studied
- Formal statistical methods, which have begun to appear in the macroeconomic 'business cycle' literature.
 - Hodrick-Prescott (1997) filter for isolating long-term growth effects (trends) and business cycles.
 - Band-pass filters of Baxter-King (1999) and Christiano-Fitzgerald (1999).



Band-Pass Filters

Economic time series can be represented as a combination of cyclical components of various periodicities

• Christiano and Fitzgerald:

"The theory of the spectral analysis of time series provides a rigorous foundation for the notion that there are different frequency components of the data. An advantage of this theory, relative to other perspectives on decomposing time series, is that it does not require a commitment to any particular statistical model of the data. Instead it replies on the Spectral Representation Theorem, according to which *any* time series within a broad class can be decomposed into different frequency components. The theory also supplies a tool for extracting those components. That tool is the *ideal band pass filter.*" (1999 p. 1)



Methodology

- Use the Christiano-Fitzgerald asymmetric band-pass filter to decompose (the natural logs of) real energy & LME metal prices into several components
 - Long-term Trend defined as LP_BP(70, infinity)
 - Trend is assumed to be an I(1) process with drift
 - Sum of all cyclical components: LP_BP(2,70)



Methodology (cont.)

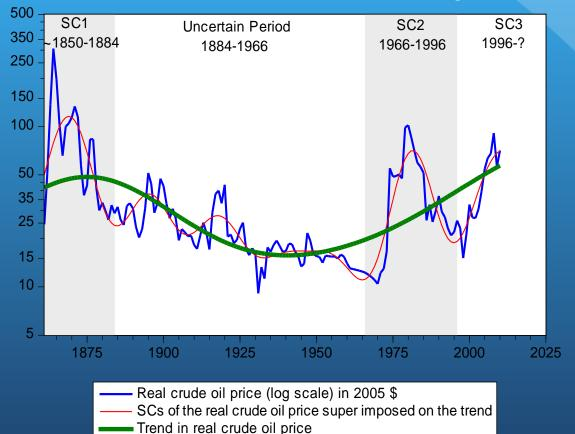
 Non-Trend Component (cycles with periods from 2 - 70 years) can be decomposed into several mutually exclusive and completely exhaustive components.

• Our interest here, is in the Super Cycle component (& Trend):

- Business cycles (2 8 years)
- Intermediate cycles (8 20 years)
- Super cycles (20 70 years) <<<<
- $LP_BP(2,70) = LP_BP(2,8) + LP_BP(8,20) + LP_BP(20,70)$

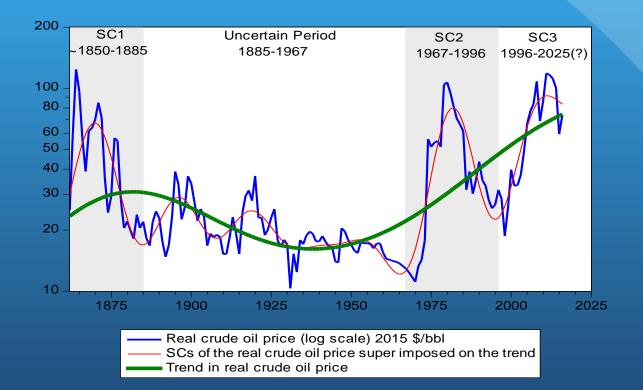


Real Energy Prices: Crude Oil 1850 thru 2011 (earlier analysis)



COLORADO

Real Crude Oil Price: Updated thru 2017 with Forecasts



The Super Cycle component for crude oil peaked in 2010



Info on Real Crude Oil Components

- The trend component remains on its post World War II course with a positive slope averaging roughly 2% per year in real terms
- The crude oil super cycle component peaked in 2010.
- The current super cycle is showing similar duration to the previous one (SC2) with a duration of 29 years from through to trough. If we consider that the current SC (SC3) will have same duration and amplitude, one could expect the trough to be reached around 2025 with a value around \$50/bbl in real value using 2015 \$.

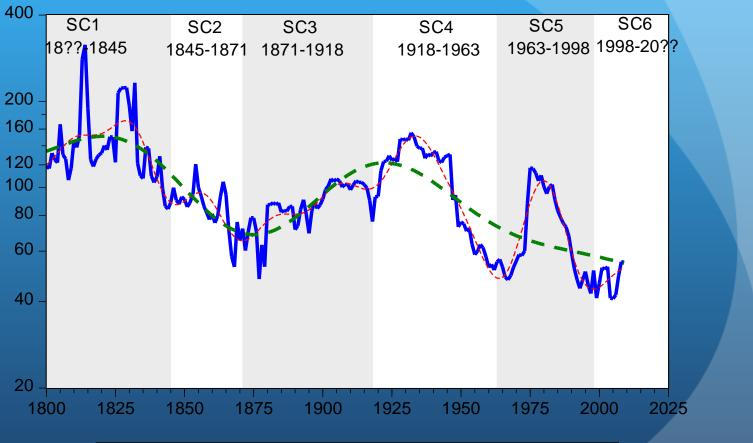


More...

- We should see a downward movement in the Super Cycle component continuing over the next decade (through roughly 2025)
- The SC in oil prices peaked in 2010. This was barely detected in our 2011 study, but seemed to be confirmed in this 2015 update (with data through 2014, plus three years of forecasts going forward)



Real Coal Prices: 2011 Analysis



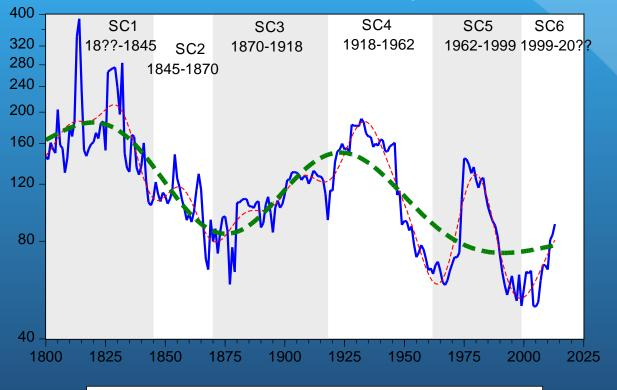
Real price of coal (\$/short ton) in 2005 \$

----- Super cycle of the real coal price super imposed on the trend

Trend in real coal price



Real Coal Price: 2015 Update



Real price of coal (\$/short ton) in 2015\$ ---- Super Cycle of the real coal price super imposed on the trend Trend in real coal price



Coal Discussion

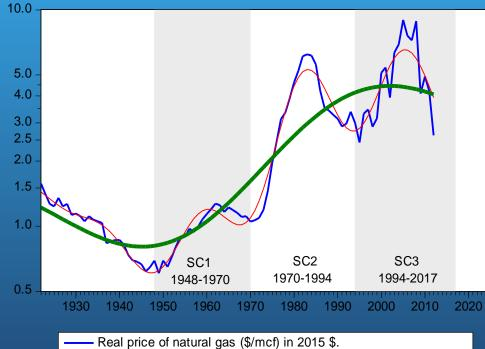
•In the 2015 update, the trend component is showing a reversal, suggesting that depletion is now more than offsetting technological change.

•The recent SC in coal prices bottomed out in 1999. The peak has not been reached yet.

•SC4 and SC 5 had durations of 43 years and 37 years, respectively. If we assume a similar duration for the current SC (SC6), say 40 years, one may expect the peak to occur in the next two years or so.



Natural Gas: thru 2015 with Forecast



Super cycle of the real natural gas price super imposed on the trend
Trend in real natural gas price



Natural Gas Discussion: Update thru 2015 only

- The trend component for the real price of natural gas is showing a reversal.
- This suggests that the ongoing race between depletion and technology is currently being won by technological improvements (i.e. hydraulic fracturing and horizontal drilling)



Real Natural Gas Prices: Discussion (cont.)

- The SCs in natural gas prices hit a trough 1994, then peaked in 2006. Currently, real nat'l gas prices in super cycle downturn again. [Price is at Henry Hub]
- The current super cycle is showing similar duration to the previous two (SC2) with a duration of about 23 years from through to trough.
- If the current SC (SC3) has same duration and amplitude as SC2, one could expect the trough to be reached around 2017 with a value around \$2.75/mcf in real value using 2015 \$.

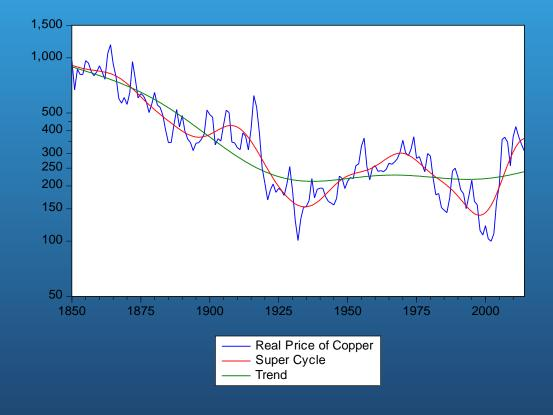


Real Prices for LME Metals using US CPI as Deflator

- Copper
- Aluminum
- Nickel
- Lead
- Tin
- Zinc

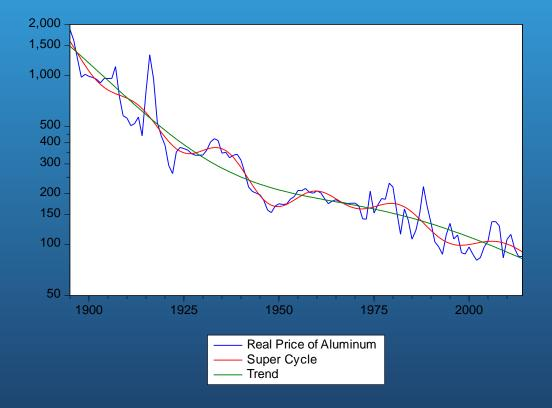


Copper: Updated thru 2014



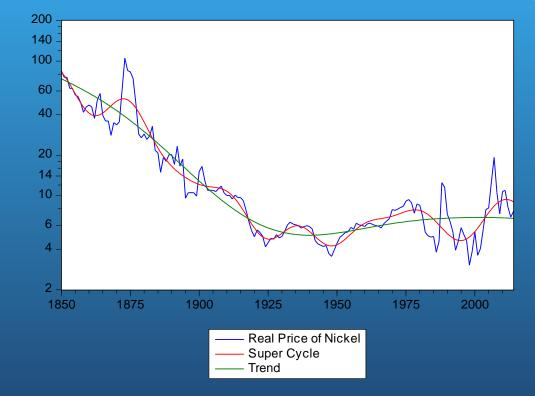


Aluminum: Updated thru 2014



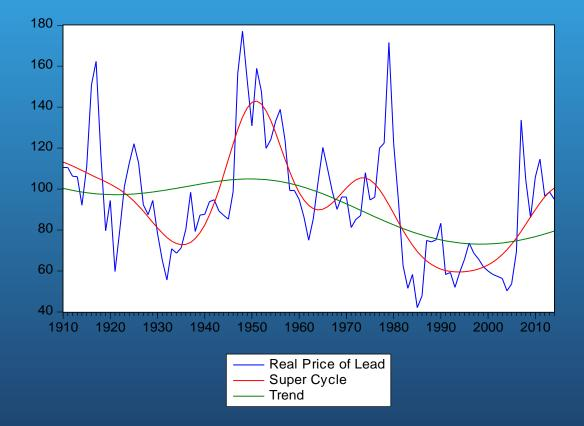


Nickel: updated thru 2014



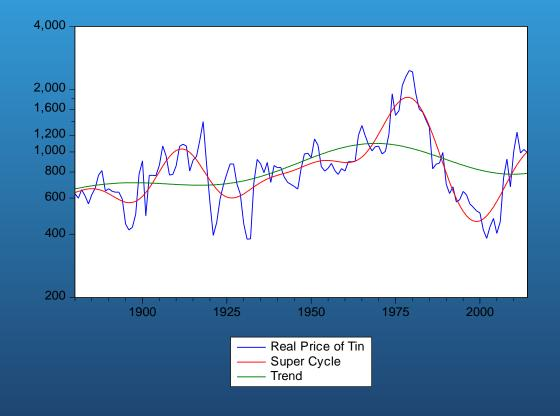


Lead: updated thru 2014



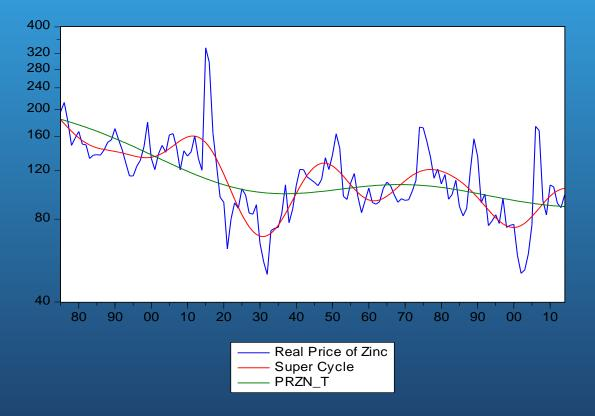


Tin: updated thru 2014



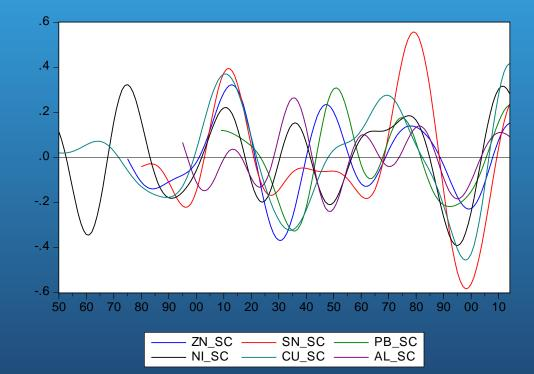


Zinc: updated thru 2014





Super Cycle in Real Metals Prices thru 2014





More Formal Evidence

- Correlations among the super cycle components in the LME metal are very high
- 'Principal component' analysis supports view that there is a single component that explains a large portion (68%) of the super cycle component in each of the LME metal series



Principal Component Analysis thru 2014

Principal Component	Cumulative Proportion
1	68%
2	85%
6	100%



Conclusions

- Considerable evidence of Super Cycles, although the timing varies somewhat by energy or metal commodity.
- Super cycles in three energy products are studied here. The position in the super cycle differs among crude oil, coal, and natural gas. Crude oil and natural gas are past their super cycle peaks and into their contraction phases.
- Super cycle components for the six LME metals have a high positive correlation. As of 2014, most of the LME six are past their super cycle peaks and headed downward toward their troughs.



References

Baxter, M. and King, R.G. 1999. Measuring Business Cycles: Approximate Band-Pass Filters for Economic Time Series. Review of Economics and Statistics 81 (4): 575-593. http://dx.doi.org/10.1162/003465399558454.

Bennaceur, K. 2010. World Energy Congress 2010 interview. Energy2- point0, 15 September 2010, <u>http://www.energy2point0.com/2010/09/</u>15/kamel-bennaceur-chief-economist-schlumbergerw/ (accessed May 2012).

BP. 2011. Statistical Review of World Energy 2011: BP Energy Outlook 2030, http://www.bp.com/sectionbodycopy.do?categoryId¹/₄7500&contentId¹/₄7068481 (accessed May 2012).

Christiano, L.J. and Fitzgerald, T.J. 2003. The Band Pass Filter. International Economic Review 44 (2): 435-465. <u>http://dx.doi.org/10.1111/</u>1468-2354.t01-1-00076.

Comin, D. and Gertler, M. 2006. Medium-Term Business Cycles. American Economic Review 96 (3): 523-551. <u>http://dx.doi.org/10.1257/</u> aer.96.3.523.



Cuddington, J.T. and Jerrett, D. 2008. Super Cycles in Real Metals Prices. IMF Staff Papers 55 (4): 541-565. <u>http://dx.doi.org/10.1057/imfsp.2008.19</u>.

Cuddington, J.T. and Zellou, A.M. 2012. A Simple Mineral Market Model: Can It Produce Super Cycles in Prices? Resources Policy 38, 1 (March), 75-87.

Deaton, A. and Laroque, G. 1992. On the Behaviour of Commodity Prices. The Review of Economic Studies 59 (1): 1-23. <u>http://dx.doi.org/</u>10.2307/2297923.

Deaton, A. and Laroque, G. 1996. Competitive Storage and Commodity Price Dynamics. The Economic Journal 104 (5): 896-923. http://dx.doi.org/10.1086/262046.

Dvir, E. and Rogoff, K.S. 2009. Three Epochs of Oil. Working Paper No. 14927, National Bureau of Economic Research, Washington, DC.

Hamilton, J.D. 2011. Historical Oil Shocks. Working Paper No. 16790, National Bureau of Economic Research, Washington, DC.

Heap, A. 2005. China—The Engine of a Commodities Super Cycle. Research Report, Citigroup Global Markets/Smith Barney, Sydney, Australia (31 March 2005), <u>http://www.fallstreet.com/Commodities_</u> China_Engine0331.pdf.



IMF. 2010. World Economic Outlook: Recovery, Risk, and Rebalancing.

World Economic and Financial Surveys, International Monetary Fund, Washington, DC (October 2010), <u>http://www.imf.org/external/pubs/ft/</u>weo/2010/02/pdf/text.pdf.

Jerrett, D. and Cuddington, J.T. 2008. Broadening the statistical search for metal price super cycles to steel and related metals. Resources Policy 33 (4): 188-195. http://dx.doi.org/10.1016/j.resourpol.2008.08.001.

Jerrett, D.L. 2010. Trends and Cycles in Metals Prices. PhD dissertation, Colorado School of Mines, Golden, Colorado.

Kuznets, S. 1973. Modern Economic Growth: Findings and Reflections. The American Economic Review (AER) 63 (3): 247-258.

Tol, R.S.J., Pacala, S.W., and Socolow, R. 2006. Understanding Long-Term Energy Use and Carbon Dioxide Emissions in the USA. Working Papers No. 2006.107, Fondazione Eni Enrico Mattei, Milan, Italy (Au- gust 2006)<u>http://ideas.repec.org/p/fem/femwpa/2006.107.html.</u>

Yergin, D. 1991. The Prize: The Epic Quest for Oil, Money, and Power. New York: Free Press.

Zellou, Abdel and John T. Cuddington. 2012. Is There Evidence of Super Cycles in Oil Prices? SPE Economics & Management 4, 3 (July), 171-181.

